

# Single Check and Single Detector Check

Scope of Use / Specification Sheet

The Single Check and Single Detector Check Valve Assembly backflow preventer protects against backflow by either back-pressure or back-siphonage from a cross-connection between potable water systems and substances in 'low hazard' conditions in fire sprinkler systems.



SCV100

Product Code					
Model	Size	<b>Product Code</b>			
Flanged	100mm	SCV100			
	150mm	SCV150			
	100mm*	SDCV100			
	150mm*	SDCV150			
Grooved	100mm	SCV100G			
	150mm	SCV150G			
	100mm*	SDCV100G			
	150mm*	SDCV150G			
Metered Bypass Kit	20mm	SDCKIT20			
	25mm	SDCKIT25			

<sup>\*</sup> with optional 20mm or 25mm Bypass Kit **Note:** 200mm Devices available on request.

### Description

The device is constructed from ductile iron (65-45-12). It consists of one (1) spring-loaded, center stem, guided check valve. The device has a cast ductile iron body, with a single access cover utilizing a grooved pipe coupling. The assembly has two (2) BSP tapped holes located upstream and downstream of the check valve for installation of the by-pass assembly (including a single check valve, shut-off valve and water meter) for detecting low flow.

#### **Features and Benefits**

- Device has top access entry for servicing
- End connections are Table E Flanged or Grooved
- Each check valve seat constructed from Noryl™ or bronze, and is replaceable
- Check valve held in place by a Noryl™ or Stainless Steel clip
- Backflow preventer suitable for supply pressure up to 1200kPa and water temperatures up to 60°C

Materials	
Valve Body	Ductile Iron
Access Cover	Ductile Iron
Polymers	Noryl™, NSF Listed
Elastomers	Silicone Buna-n (FDA approved)
Springs	Stainless Steel
Coating	FDA approved fusion epoxy

#### **Installation**

Installation is subject to the requirements of the applicable regulatory authority, the National Construction Code Volume Three – Plumbing Code of Australia, associated reference standards as applicable at the time and AS/NZS 3500.1.





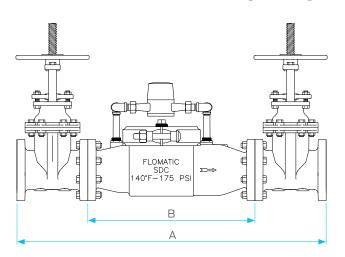


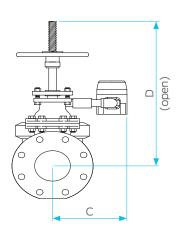
## Single Check and

# **Single Detector Check**

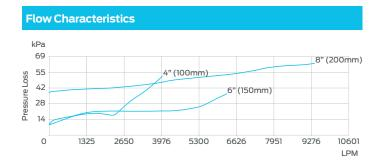
Dimensions							
Size	Part Number	A	В	C	D	Wgt (Flanged)	Wgt (Bypass)
100mm	SCV100, SDCV100	876	420	215	578	29	3
150mm	SCV150, SDCV150	1105	570	250	765	54	4
100mm	SCV100G, SDCV100G	876	420	215	578	29	3
150mm	SCV150G, SDCV150G	1105	570	250	765	54	4

Note: All measurements in mm unless otherwise stated. All weights are in kg unless otherwise stated.





Technical Specifications				
Maximum working pressure	1200kPa			
Maximum working temperature	60°C			
Hydrostatic Test Pressure	2400kPa			
End Connections	Table E AS 2129			
Flanged	Table E AS 2129			
Grooved	AWWA C606			



### Standards and Approvals



### **Warranty**

Reliance Worldwide Corporation (Aust.) Pty. Ltd. (RWC) will either replace or repair any defective goods where the defect arose as a result of manufacture within the warranty period. You may contact RWC at the phone number, address or e-mail shown below for further information or to make a claim.

Visit www.rmc.com.au/warranty to view the warranty statement in full and for further important information.

