

Series 4000SS

A M E S


Reduced Pressure Zone Assemblies

Sizes: 2½" - 10" (65 - 250mm)

LEAD FREE*

Features

- Stainless steel construction provides long term corrosion resistance and maximum strength
- Stainless steel body is half the weight of competitive designs reducing installation & shipping costs
- Short end-to-end dimensions makes retrofit easy
- Patented cam-check assembly provides maximum flow at low pressure drop
- · No special tools required for servicing
- Compact construction allows for smaller enclosures
- Stainless steel relief valve features a balanced rolling diaphragm to eliminate sliding seals and lower maintenance costs



Series 4000SS Reduced Pressure Zone Assemblies are designed to provide protection of the potable water supply in accordance with national codes. This series can be used where approved by the local authority having jurisdiction on health hazard cross connections. Series 4000SS features short lay length, lightweight stainless steel body, corrosive resistant stainless steel relief valve, and patented cam-check assembly.

Specifications

A Reduced Pressure Zone Assembly shall be installed at each cross-connection to prevent backsiphonage and backpressure of hazardous materials into the potable water supply. The assembly shall consist of a pressure differential relief valve located in a zone between two positive seating cam-check assemblies. The main valve body shall be manufactured from 300 Series stainless steel for corrosion resistance. The cam-check assembly shall be of thermoplastic construction with stainless steel hinge pins, cam arm, and cam bearing. The camcheck assembly shall utilize a single torsion spring design to minimize pressure drop through the assembly. The cam-check assembly shall be modular and shall seal to the main valve body by the use of an O-ring. There shall be no brass or bronze parts used within the check assembly or relief valve. The use of seat screws to retain the check valve seat is prohibited. All internal parts shall be accessible through a single cover on the valve assembly securely held in place by a two-bolt grooved coupling. The differential relief valve shall be of stainless steel construction and shall utilize a rolling diaphragm and no sliding seals. The relief valve shall be bottom mounted and supplied with a steel reinforced sensing hose. The assembly shall include two resilient seated shutoff valves & four ball type test cocks. The assembly shall be an Ames Company Series 4000SS.

Standards AWWA C511-92

Approvals









1013 B

B64.5

Sizes 2½" – 10", OSY only

OSY only

Materials

All internal metal parts: 300 Series stainless steel Main valve body: 300 Series stainless steel

Check assembly: Noryl®

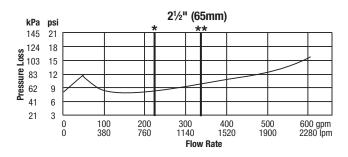
Flange dimension in accordance with AWWA Class D

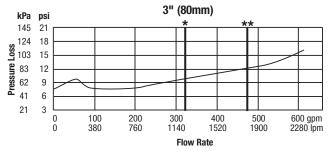
Capacity

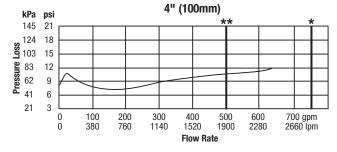
Series 4000SS performance as established by an independent testing laboratory (1996 UL). UL certified flow characteristics.

Documented flow characteristics (including shutoff valves).

*UL Rated **UL Tested

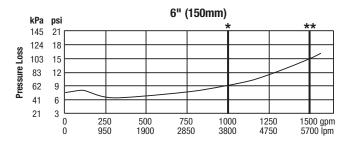


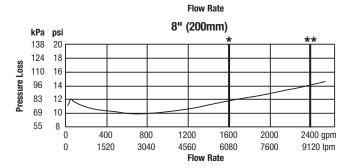


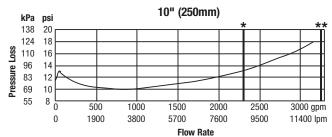


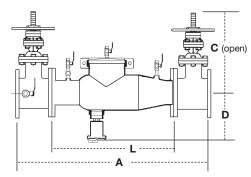
Pressure — Temperature

Temperature Range: 33°F – 110°F (5°C – 43°C) Maximum Working Pressure: 175psi (12.06 bar)





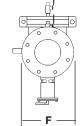




Dimensions - Weights

Note: Strainer sold separately

SI	ZE	DIMENSIONS												NET WEIGHT			
		А		C (OSY)		C(NRS)		D		F		L		w/Gates		w/o Gates	
in.	mm	in.	mm	in.	mm	in.	mm	in	mm	in.	mm	in.	mm	lb.	kg.	lb.	kg.
21/2	65	37	940	163//8	416	9%	238	10½	267	7	178	22	559	148	67	60	27
_ 3	80	38	965	187/8	479	10 ¹ / ₄	260	10½	267	71/2	191	22	559	226	103	62	28
_ 4	100	40	1016	223/4	578	12 ³ / ₁₆	310	10½	267	9	229	22	559	235	107	65	30
6	150	481/2	1232	301//8	765	16	406	11½	292	11	279	271/2	699	380	172	110	50
8	200	52 ½	1334	373/4	959	19 ¹⁵ / ₁₆	506	121/2	318	13½	343	291/2	749	571	259	179	81
_10	250	55½	1410	453/4	1162	2313/16	605	121/2	318	16	406	291/2	749	773	351	189	86



Noryl® is a registered trademark of General Electric Company





IMPORTANT: Inquire with governing authorities for local installation requirements.







www.hydroflowaus.com.au